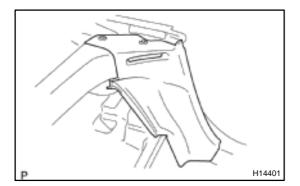
BO2OF-02

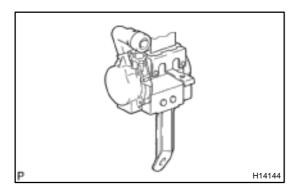
INSPECTION

1. PRETENSIONER IS NOT ACTIVATED

(a) Perform a diagnostic system check (See page DI-237).



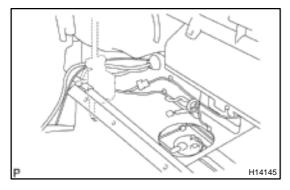
- (b) Perform a visual check which includes the following items with the front seat outer belt removed from the vehicle.
 - Check for cuts and cracks in, or marked discoloration on the quarter trim panel.
 - Check for cuts and cracks in wire harness, and for chipping in connectors.
 - Check for deformation of the center floor No. 3 crossmember.



NOTICE:

For removal and installation of the front seat outer belt, see pages BO-59 and BO-68.

- 2. PRETENSIONER IS ACTIVATED
- (a) Perform a diagnostic system check (See page DI-237).



- (b) Perform a visual check which includes the following items with the front seat outer belt removed from the vehicle.
 - Check for deformation of the center floor No. 3 crossmember.
 - Check for damage on the connector and wire harness.

2000 MR2 (RM760U)

Author: Date: 1261